

RXZONE LINE




Tailored for Pharmacies, Highlighting Ergonomics, Modularity, and Functionality.





- The **RXWall** system is designed to store the various medicine bottles.
- It must be attached to the wall using slides.
- This system is preferred in restricted storage spaces.
 Fits RXTray and Will-Call Hangers.
- RXWall is sold in sections made of 8"L x 3/4"D x 84"H cutout steel stripes, including top and bottom brackets.

FRONT VIEW

PROFILE VIEW







DIMENSIONS				
CODES	*VARIABLE DIM.	CODES	*VARIABLE DIM.	
RXW24	24"L x 84"H	RRXW40	40"L x 84"H	
RXW32	32"L x 84"H	RXW48	48"L x 84"H	

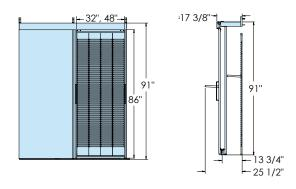



FEATURES

- The **RXWall** system is designed to store the various medicine bottles on steel trays in front.
- The rail panels can cover up to 50% of the wall storage space to increase storage capacity.
- This system is preferred in restricted storage spaces where large quantities of products need to be stored.
- Each section includes :
 - top and bottom rails
 - header and brackets
 - end stoppers
 - support leg and post



PROFILE VIEW





DIMENSIONS

The rail system and the headers are sold in sections of

CODES	DIM.	CODES	DIM.
RXR08	96"	RXR16	192"
RXR10	120''	RXR18	216"
RXR12	144"	RXR20	240"
RXR14	168"		

The sliding panels of the $\mbox{\bf RXRail}$ system are sold in sections of :

RXRFP32	32"	RXRFP48	48"

VICSTORE.COM RXZONE

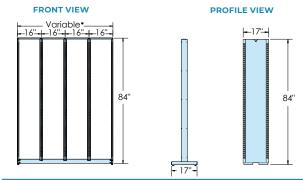
3

RXTRAY SYSTEM RXT__



FEATURES

- The **RXTray** system reknowned for its flexibility and quick installation.
- Equipped with a self-supporting structure, it can accommodate steel trays and Will-Call Hangers.
- Perfect for storing medicine bottles.
- Economical and versatile.
- Sliding panel (optional) RXTR6484 64"L x 84"H
- End panel (optional) RXTEP8417 17"L x 84"H



DIMENSIONS

- For 16"L x 9"D Vic tray 17"L x 84"H base post
- In 16" to 64" long sections

CODES	*VARIABLE DIM.	CODES	*VARIABLE DIM.
RXT1684	16"L x 84"H	RXT4884	48"L x 84"H
RXT3284	32"L x 84"H	RXT6484	64"L x 84"H

STRAIGHT STEEL TRAY

FEATURES

- The straight tray is made of steel. It can be attached to the RXClip slatwall as well as the RXWall, RXRail and RXTray systems.
- It must be attached to the **RXClip** slatwall.

VARIABLE*

DIMENSIONS		
CODES	* VARIABLE DIM.	
RXPBT0816-02	16"L x 9 1/2"D	
RXPBT0824-02	24"L x 9 1/2"D	

SHELVING WILL-CALL HANGER

- The Will-Call Hangers consists of 2 brackets and a 3/8" steel rod.
- Must be installed on VicGlobal standard shelving.





DIMENSIONS			
CODES	DIM.		
626-22548	47 3/4"		



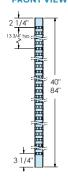
FEATURES

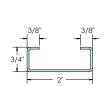
- It must be attached to the wall or to a partition wall using slides.
- This storage system is preferred in restricted storage spaces.
- Fits **RXTray** and **Will-Call Hangers**.
- Provide installation according trays (16" C/C or 24" C/C)



FRONT VIEW

TOP VIEW





DIMENSIONS		
CODES	DIM.	
RXTCP40-02	40"H	
XTCP84-02	84"H	

RXTRAY WILL-CALL HANGER

FEATURES

- The **Will-Call Hangers** is made of steel.
- It is designed to be used on the RXTray end panels, wall post, RXClip and RXWall.





DIMENSIONS			
CODES	DIM.		
РХТВН16	16"L x 9 1/2"D		

DISPILL HANGER

- 14" long steel hanger for dispill.
- It can be attached to **RXClip** and **RXWall**.

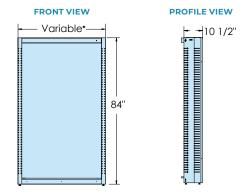




DIMENSIONS			
CODES	DIM.		
RXDS14	14"L		



- The bay storage system is designed to store various medicine bottles on shelves.
- They can be placed side by side or back to back.
- It can support bay shelves, bay Will-Call Hangers and Bay Dispill hangers (p. 37). These accessories are not included.



DIMENSIONS			
FIRST SECTIONS	*VARIABLE DIM.	ADDITONAL SECTIONS	*VARIABLE DIM.
20" section	22"	20" section	20''
24" section	26 1/8"	24" section	25 1/8"
32" section	34 1/8''	32" section	33 1/8"
40" section	42 1/8"	40" section	41 1/8"
48" section	50 1/8"	48" section	49 1/8"

BAY WILL-CALL HANGER

FEATURES

- The Will-Call Hangers consists of 2 brackets and a steel rod.
- It must be used in a storage bay only.
- The Monaco bags (#103)





DIMENSIONS			
CODES	DIM.	CODES	DIM.
PBWC24R	24''	PBWC40R	40"
PBWC32R	32"	PBWC48R	48"

VICSTORE.COM

REVERSIBLE BAY SHELF

- The bay shelf is made of steel.
- It must be used in a storage bay only.
- It is tiltable and reversible.



DIMENSIONS			
CODES	DIM.	CODES	DIM.
PBRS920	20"L x 9"D	PBRS940	40"L x 9"D
PBRS924	24"L x 9"D	PBRS948	48"L x 9"D
PBRS932	32"L x 9"D		

BAY END SECTION ATTACHMENT


DOUBLE BAY JOINING PLATE

FEATURES


- The bay end section attachment must be used to attach a bay end section to 2 bays back to back.

FEATURES

- The double bay joining plate must be used to attach 2 bays back to back.



DIMENSIONS	
CODES	
Z2PBEF	



DIMENSIONS	
CODES	
Z2PBSA	


BAY CORNER ATTACHMENT

FEATURES

- The bay corner attachment must be used to attach 2 bays together at a 90° angle.

BAY FILLING CORNER

- The bay filling corner must be used when the back of the bays is visible to the customers.
- Melamine construction.



DIMENSIONS	
CODES	
Z2PCF1212	





DIMENSIONS	
CODES	DIM.
Z2PBCF1212	12"L x 12"D x 84"H
Z2PBCF1224	12"L x 24"D x 84"H



1440, NOTRE-DAME OUEST VICTORIAVILLE (QUÉBEC) G6P 7L7 CANADA

vicstore.com



Can. Patent No. : 2,446,451 US Patent No. : 7,343,864 B2

The present patents grant **VicStore Fixtures** and its legal representatives the exclusive right, privilege and liberty of making, constructing, using the invention and selling it to others to be used.

RXZone is a registered trademark of **VicStore Fixtures.**

All products and their names shown in this publication are property of **VicStore Fixtures.**No unauthorized copying is permitted.

© 2012 Vic Store Fixtures. All rights reserved.

Edition: May 2024